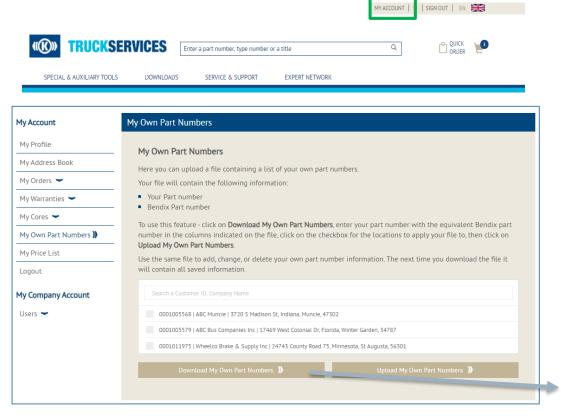
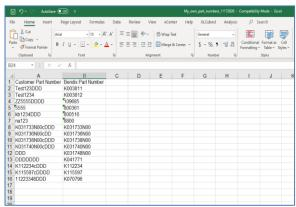
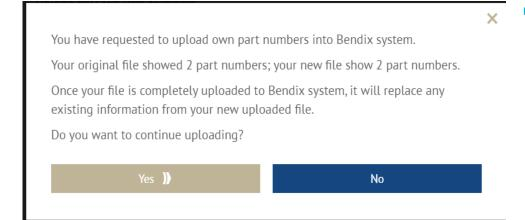
How to Download or Upload My Own Customer Part Numbers 1/2



- Visit www.mytruckservices.knorr-bremse.com and sign into your account → Go to 'My Account' from the top right of the page after logging in → Click on My Own Part numbers
- Select the customer ID, Company name or search from the list if you have multiple customer IDs
- Click on 'Download My Own Part Numbers'
- An excel file will be downloaded with Customer Part Numbers and the corresponding Knorr-Bremse Part Numbers



How to Download or Upload My Own Customer Part Numbers 2/2



Once you make any changes to your Own Part number files and you are ready to Upload your own part numbers the system will show you a before and after of the file. You can say yes or no to the upload.